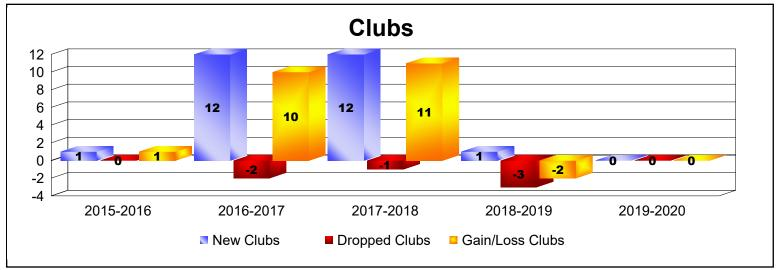
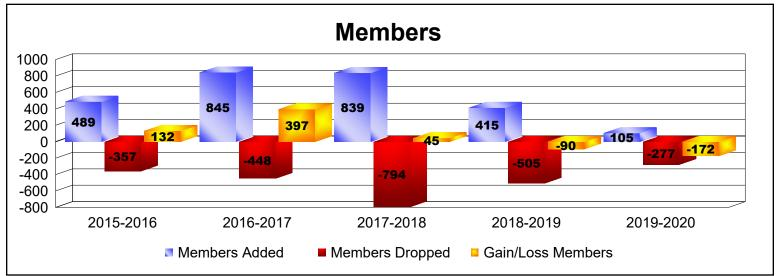
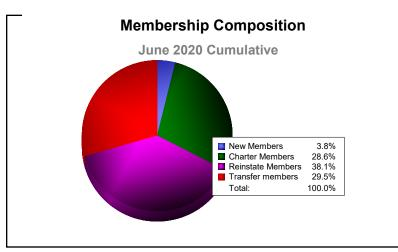
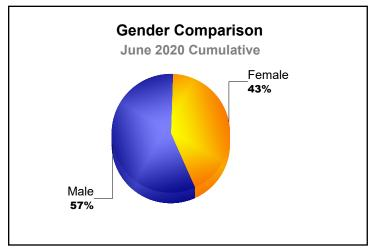
District 390 As of June 2020 Cumulative

Year	New Clubs	Dropped Clubs	Gain/ Loss Clubs	New Members	Charter Members	Reinstate Members	Transfer Members	Total Member Added	Total Members Dropped	Gain/ Loss Members
2015-2016	1	0	1	387	90	4	8	489	-357	132
2016-2017	12	-2	10	411	417	15	2	845	-448	397
2017-2018	12	-1	11	370	422	25	22	839	-794	45
2018-2019	1	-3	-2	311	68	18	18	415	-505	-90
2019-2020	0	0	0	4	30	40	31	105	-277	-172
Average	5	-1	4	297	205	20	16	539	-476	62





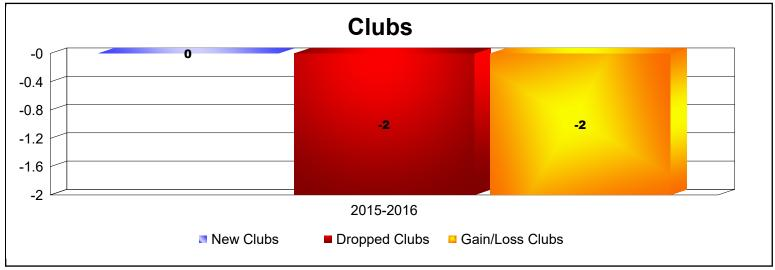


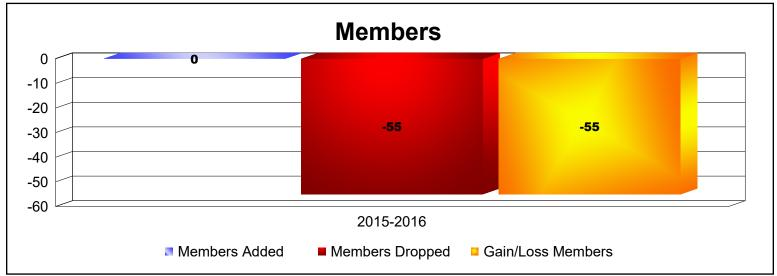


MBR0065 Page 1 of 2 7/7/2020 3:43:18AM

District 390 As of June 2020 Cumulative

Year	New Clubs	Dropped Clubs	Gain/ Loss Clubs	New Members	Charter Members	Reinstate Members	Transfer Members	Total Member Added	Total Members Dropped	Gain/ Loss Members
2015-2016	0	-2	-2	0	0	0	0	0	-55	-55
Average	0	-2	-2	0	0	0	0	0	-55	-55









MBR0065 Page 2 of 2 7/7/2020 3:43:18AM